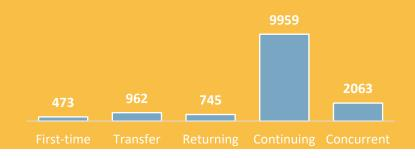
NUMBERS of the Week

Spring 2021 Student Demographics (as of 2/22/21)



Concurrent headcount -23% From Spring 2020

Continuing headcount +4% from Spring 2020



Unit Load

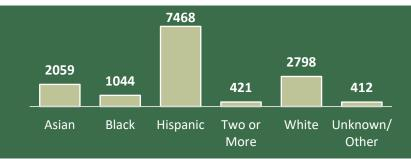
Students Enrolled in 12 or more units -18% from Spring 2020



Ethnicity

Hispanic headcount -8% from Spring 2020

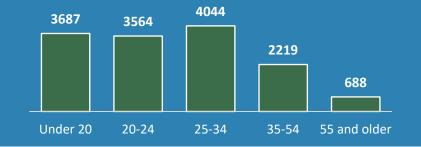
White headcount +5% from Spring 2020



Age Group

Under 20 headcount -17% from Spring 2020

25 to 34 headcount +6% from Spring 2020



Gender

Male headcount -10% from Spring 2020

